


Model 6000

Automatic Stencil & Pallet Cleaner



- Clean solder paste, adhesives and flux residue in one machine
- · Easy loading / unloading only 39" H
- Uses less chemistry
- · Generates less wastewater
- Increased ultrasonic cleaning efficiency
- · Energy efficient ambient cleaning
- Guaranteed to clean any solder paste from any fine-pitch stencil
- Wash, rinse and dry in less than 4 minutes
- Touch screen controller stores multiple programmable profiles
- · Built-in drying rack
- Meets ISO 14000 and MP&M guidelines
- Compatible with all ultrasonic cleaning chemistries*
- Easy maintenance
- A complete process from one source!

The most advanced ultrasonic stencil cleaning system!

The Model 6000 is designed for the SMT assembler requiring high quality, full automation, EPA compliance, flexibility and guaranteed performance. The Model 6000 enhances the technology of its predecessor, the Model 5000 in several ways. The overall profile is shorter to facilitate easy loading and unloading at a height of only 39-inches (99 cm). (See Fig. 3) The wash tank capacity is only 34-gallons which reduces wastewater and chemistry consumption by 40%, while increasing ultrasonic cleaning efficiency by 40%. The modular tank design allows the purchase of the standard Model 6000 for cleaning a single application such as stencils. Or, configure the machine for cleaning multiple applications by adding a second ultrasonic wash tank for cleaning such items as pallets, oven radiators, SMT adhesives, etc. The optional second ultrasonic tank could also be used as a dedicated rinse for ultrasonic rinsing of misprinted populated PCB's.

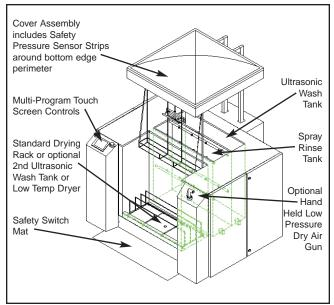
The Model 6000 comes standard with a built-in drying rack to allow stencils to dry naturally without dripping water in the work area. A low-pressure Dry Air Gun is available to expedite drying when necessary. While it is recommended that stencils dry naturally to conserve energy and prevent potential heat-induced damage, the Model 6000 is also available with an optional Low-Temperature Dryer to automatically dry stencils and other items.

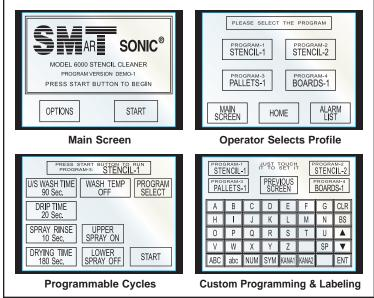
Operation of the Model 6000 could not be easier. The operator simply places the stencil in the carrier basket and selects one of the preprogrammed cleaning profiles on the touch-screen controller. The stencil is automatically carried throughout the individual cleaning steps. The wash cycle for cleaning solder paste is usually only one or two minutes. The stencil is then indexed to the rinse tank where low-pressure water sprays rinse the stencil (5-10 seconds is all that is required). The stencil then waits over the rinse tank until the operator presses the load/unload button to return the stencil to the original position. When using the optional low-pressure dry air gun to expedite drying, a 29-inch stencil can be washed, rinsed and dried in approximately 4 minutes! There is no faster or safer way to clean a stencil.

For multiple cleaning applications, the process engineer can program and custom label several profiles into the touch-screen controller. Users then simply select the appropriate cleaning profile for their application and cleaning is performed automatically. (See Fig. 2)

A Complete Cleaning Process - From One Source

Maintenance of the Model 6000 is also very easy. When cleaning solder paste, the 440-R SMT Detergent wash solution is drained only once every two weeks to the optional wastewater evaporator or customer's waste treatment facility. The waste solder paste is "flushed" out and contained in a gravity trap where it is easily removed for recycling or disposal. Fresh wash solution is then added to the wash tank and the system is ready for another two-week cycle. The maintenance procedure can be accomplished by the touch of one button with the purchase of the Automatic Fill option. When using an optional wastewater evaporator, there is no liquid hazardous waste disposal and no filters because nothing is discharged to drain.





Model 6000 - Schematic Fig. 1

Sample Touch Screen Displays Fig. 2

Specifications:

Overall Dimensions Loading Height (Standard unit) Wash Tank Dimensions Wash Tank Capacity Optional Second Wash Tank Maximum Stencil Size Utilities Required Electrical

With Ambient Wash Tank (Std.) Wash Tank Heater Low Temp. Dryer Option

Air (clean/dry)

Hand Held Dry Air Gun Option Low Temp. Dryer Option

Water (soft or DI)

Typical Wash/Rinse Cycle Time Programmable Cycle Profiles

64" x 54" x 55" (Lid Closed), 90"H (Lid Raised) 39"

7.5" x 33" x 30" H

34 gallons (129 liters)

Sized to meet requirements-consult factory

29" x 29" (750mm x 750mm)

230 V, 1 Ph., 11 Amps

Adds 16 Amps, 1 Ph. or Adds 9 Amps 3 Ph.

Adds 25 Amps, 3 Ph.

Adds 30 PSI Clean Dry Air 100 PSI Clean Dry Air (total)

40 PSI

1-2 Minutes (solder paste)

4 Std. (6 with Second Wash Tank or Dryer Options)

Specifications are subject to change without notice. For additional information or photos, visit the Smart Sonic Website.



Visit the Smart Sonic Website for additional information and photos on the Model 6000 and other stencil cleaning products:

www.smartsonic.com





Best Cleaning Product Chemistry Category

